TSX.V:AAG - OTCQX:AAGFF - FRA: FLM1

Investor Presentation

October 2023

6

A Transformative Silver-Copper-Manganese Asset

00000



Important Information

Cautionary Statement on Forward Looking Information

This presentation is not directed to, or intended for distribution to or use by, any person or entity that is a citizen or resident or located in any locality, state, country or other jurisdiction where such distribution, publication, availability or use would be contrary to law or regulation or which would require any registration or licensing within such jurisdiction. This presentation does not constitute or form a part of, and should not be construed as an offer, solicitation or invitation to subscribe for, underwrite or otherwise acquire, any securities of Aftermath Silver, nor shall it or any part of it form the basis of or be relied on in connection with any contract or commitment whatsoever.

Certain information in this presentation contains forward-looking statements and forward-looking information within the meaning of applicable securities laws (collectively "forward-looking statements"). All statements, other than statements of historical fact are forward looking statements. Forward-looking statements are based on the beliefs and expectations of Aftermath Silver as well as assumptions made by and information currently available to Aftermath Silver management. Such statements reflect the current risks, uncertainties and assumptions related to certain factors including but not limited to, all costs varying significantly from estimates, production rates varying from estimates, changes in metal markets, changes in equity markets, the proposed use of net proceeds from private placements, availability and costs of financing needed in the future, equipment failure, unexpected geological conditions, imprecision in resource estimates or metal recoveries, ability to complete future drilling programs, drilling program results varying from expectations, delays in obtaining survey results, success of future development initiatives, the completion and implementation of a preliminary economic assessment, pre-feasibility or feasibility studies, competition, operating performance, environmental and safety risks, delays in obtaining or failure to obtain necessary permits and approvals from local authorities, community relations, and other development and operating risks. Should any one or more of these risks or uncertainties materialize, or should any underlying assumptions prove incorrect, actual results may vary materially from the forward-looking statements are reasonable, forward-looking statements are not guarantees of future performance and accordingly undue reliance should not be put on such statements due to the inherent uncertainty therein. For more information the reader is referred to the Company's filings with the Canadian securities regulators for disclosure regarding these and other risk factors, ac

Although Aftermath Silver has attempted to identify important risks, uncertainties and other factors that could cause actual performance, achievements, actions, events, results or conditions to differ materially from those expressed in or implied by the forward-looking information, there may be other risks, uncertainties and other factors that cause performance, achievements, actions, events, results or conditions to differ from those anticipated, estimated or intended. Unless otherwise indicated, forward-looking statements contained herein are as of the date hereof and Aftermath Silver disclaims any obligation to update any forward-looking statements, whether as a result of new information, future events or results or otherwise, except as required by applicable law.

Cautionary Note About Mineral Resources

This presentation uses the terms measured, indicated and inferred resources as a relative measure of the level of confidence in the Mineral Resource estimate. Readers are cautioned that: (a) Mineral Resources are not economic Mineral Reserves; (b) the economic viability of Mineral Resources that are not Mineral Reserves has not been demonstrated; and (c) it should not be assumed that further work on the stated Mineral Resources will lead to Mineral Reserves that can be mined economically. In addition, Inferred Resources are considered too geologically speculative to have any economic considerations applied to them. It cannot be assumed that all or any part of an Inferred Resource will ever be upgraded to a higher category. Under Canadian rules, estimates of Inferred Resources may not form the basis of feasibility or pre-feasibility studies or economic studies except for certain preliminary economic assessments.

Mineral Resources

The Mineral Resource estimate for Berenguela in this presentation & the QA/QC review and data verification was completed by Ms Dinara Nussipakynova, P.Geo., Principal Geologist with AMC who is the QP for the purpose of NI 43-101 for all technical information pertaining to the current Mineral Resource. Further details supporting the geological model, estimation procedure and metallurgical testwork are available in the technical report (the "Berenguela Technical Report") on the Berenguela Silver-Copper-Manganese Project, located in Peru ("Berenguela") pursuant to National Instrument 43-101 *Standards of Disclosure for Mineral Projects* ("NI 43-101") under the Company's profile on SEDAR.

For full details of the mineral resource estimate for Challacollo see Aftermath NI 43-101 technical report titled "Challacollo Silver-Gold Mineral Resource Estimate" By Qualified Persons J.M. Shannon, (P.Geo), D. Nussipakynova (P.Geo), S. Alvarado (Chilean Mining Commission), B. Mulvihill (MAusIMM CP Met) dated February 5, 2021, with an effective date December 15, 2020, filed on the Aftermath Silver SEDAR profile.

Mineral Resources - Cautionary Note to US Investors

This presentation has been prepared in accordance with the requirements of Canadian National Instrument 43-101 - Standards of Disclosure for Mineral Projects ("NI 43-101") and the Canadian Institute of Mining, Metallurgy and Petroleum Definition Standards, which differ from the requirements of U.S. securities laws. NI 43-101 is a rule developed by the Canadian Securities Administrators that establishes standards for all public disclosure an issuer makes of scientific and technical information concerning mineral projects. Canadian public disclosure standards, including NI 43-101, differ significantly from the requirements of the United States Securities and Exchange Commission (the "SEC"), and information concerning mineralization, deposits, mineral reserve and resource information contained or referred to herein may not be comparable to similar information disclosed by U.S. companies.

Qualified Person

Michael Parker, FAusIMM,, is a non-independent qualified person, as defined by NI 43-101. Mr. Parker has reviewed the technical content of this Presentation and consents to the information provided in the form and context in which it appears.



Two Precious & Critical Metals Assets

"Aftermath Silver is not only underpinned by extensive silver resources that provide investors with compelling leverage but also provides significant exposure to **both copper and manganese**."

Michael Williams, Executive Chairman

Berenguela, Peru

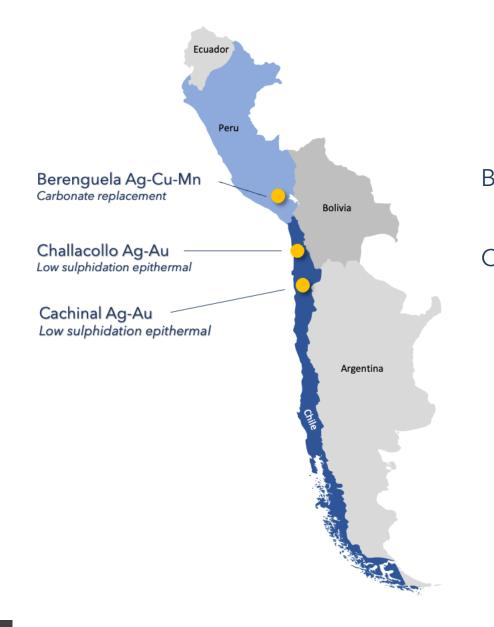
- Substantial silver, copper & manganese resource
- Conceptual open pit mine
- Close proximity to rail, power, skilled workforce & roads

Challacollo, Chile

- NI43-101 resource, open to expansion
- Conceptual open pit mine
- Proximal to roads and power grid



Where Are We Operating?



Berenguela*: 101Moz Ag + 2.45Mt Mn + 589Mlbs Cu in M&I 39M oz Ag + 0.8Mt Mn + 204Mlbs Cu in Inferred

Challacollo¹: 35M oz Ag + 58K oz Au in Indicated 11M oz Ag + 15K oz Au in Inferred

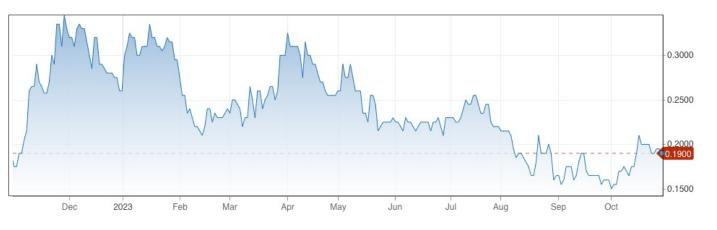
> * See technical details & assumptions on slide 13 ¹ See technical details & assumptions on slide 27



Share Structure & Performance

Symbols	TSX: AAG.V	OTCQX: AAGFF FF: FLM1
Issued & Outstanding	207.28m	
Warrants	36.61m	
Options	11.51m	
Fully Diluted	255.40m	
Volume / day:	TSX.V OTCQX Frankfurt	75k 65k 18k

12 Month Share Price TSX.V AGG.V and OTCQX AAGFF (Oct 30, 2023)



Warrants

Expiry	Price (\$Cdn)	Number (million)	Cash Value (\$m)
Nov 14, 2023	0.25	7.92	\$1.98
Nov 21, 2024	0.27	12.19	\$3.29
May, 2025	0.35	16.49	\$5.77

Largest shareholders

Eric Sprott Mandalay Resources Strategic Investor	28m shares (14%) 6.7m shares (3.3%) 9.2m shares (4.5%)
Management:	Approx. 4% of issued
Cash:	Approx. \$3.0m



Key People

Aftermath's highly experienced management team has extensive global resource-sector experience -in both the junior and major companies- and has been involved **in >\$1B of equity financing transactions** for juniors, multiple M&A transactions and multiple gold & base metal discoveries.



Michael Williams Exec. Chairman & Director

Extensive experience in marketing, M&A and equity transactions. Executive manager, sold Underworld Resources for \$138-million to Kinross in 2010.



Ralph Rushton President & Director

Geologist with extensive mining and exploration experience. 20 years' experience marketing and financing junior resource companies.



Michael Parker COO & Director

Geologist with extensive mining and exploration experience. Former country manager DRC & Peru for First Quantum. Fluent Spanish, French & English. Extensive ESG and community relations experience.



Keenan Hohol Director

Former general counsel Pan American Silver. Experience in corporate governance, securities law and M&A transactions. Also director of Genesis Metals.



David Terry Director

Experience exploration geologist. CEO & Director Genesis Metals. Former Director of Great Bear acquired for almost \$2B by Kinross in 2022.



Jeff Sundar Capital Markets

Over 20 years mining capital markets. Director of Northern Empire Resources for \$117 million. Former Director of Underworld Resources acquired for \$138 million.



Victor Grande VP Sustainability & Community Relations

Former World Bank social development specialist. 20 years' experience social and environmental sustainability. Extensive field experience.





6

Recent Developments

- Published new resource estimate for Berenguela.
- Initiated metallurgical test work program for Berenguela.
- Began drill permitting process for Challacollo.

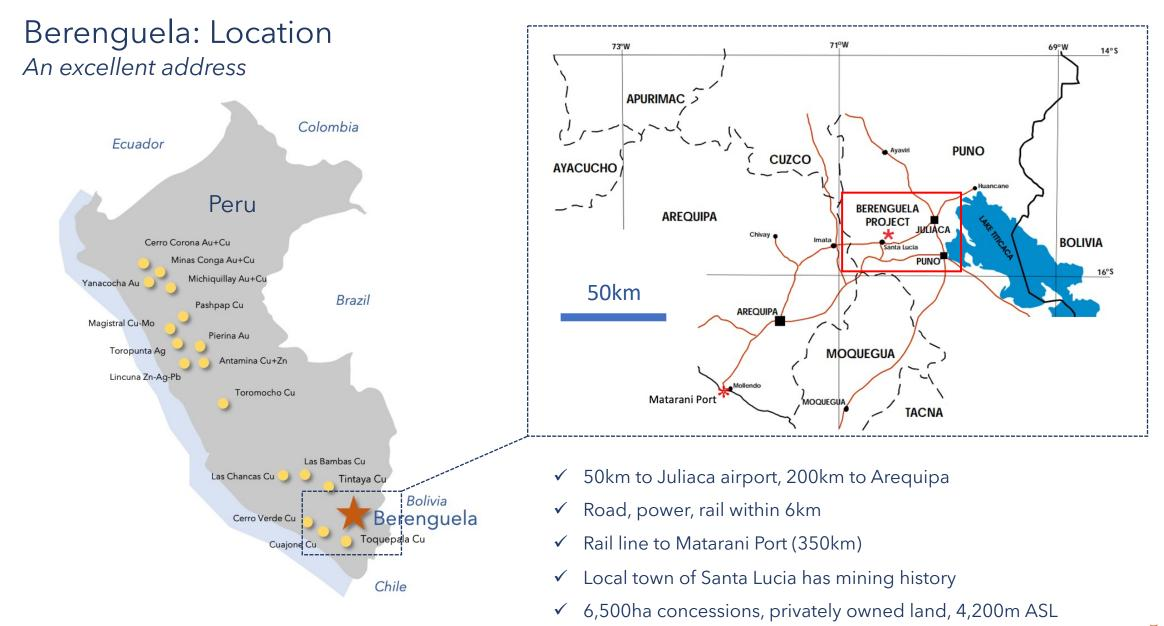


Core from the Berenguela project



Berenguela, Peru

- >380 drill holes, current NI43-101 resource geologically de-risked
- Mineralization outcrops at surface
- Metallurgical test work underway to confirm flow sheet for silver doré, copper cathode, manganese sulphate production
- A carbonate replacement deposit
- Substantial manganese inventory
- Metal zonation, particularly Cu, indicates potential unexposed intrusive to east.



Santa Lucia: Rail line to Matarani on the Pacific coast



Santa Lucia: Mining, A Traditional Local Industry



Berenguela. One of Latin America's Best Undeveloped Projects

Rail line: Approx. 350km to Matarani port —

±5km

D

Santa Lucia

Limon Verde core yard

Historic silver workings

Berenguela Mineral Resource*

Between 2004 to 2020, 291 RC and 32 diamond drill holes totalling approximately 36,473 m in length were drilled on the property. Aftermath completed 63 diamond core holes up to May 17, 2022 (6,170m) which are included in the current resource.

Classification	Tonnes (Mt)	Ag (g/t)	Mn (%)	Cu (%)	Zn (%)	Ag (Moz)	Mn Mt	Cu Mlb	Zn Mlb
Measured	6.152	101	8.89	0.85	0.30	20.0	0.55	115.3	41.2
Indicated	34.024	74	5.60	0.63	0.34	81.2	1.90	473.7	258.1
M + I	40.176	78	6.10	0.67	0.34	101.2	2.45	589.0	299.3
Inferred	22.287	54	3.57	0.42	0.25	38.8	0.8	204.3	122.8

- CIM Definition Standards (2014) were used for reporting the Mineral Resources.
- The effective date of the estimate is 30 March 2023
- The Qualified Person is Dinara Nussipakynova, P.Geo., of AMC Mining Consultants (Canada) Ltd.
- Mineral Resources are constrained by an optimized pit shell using the assumptions in Table 2
- No dilution or mining recovery applied.
- Silver equivalency (AgEq) formula is AgEq = Ag+ Cu%*121.905+Mn%*22.809+Zn%*41.463 based on the parameters in Table 2.
- Cut-off grade is 80g/t AgEq
- Bulk density used was estimated and variable. but averaged 2.30 tonnes/m³ for mineralized material and 2.25 tonnes/m³ for waste.
- Drilling results up to 13 October 2022.
- Mineral Resources that are not Mineral Reserves do not have demonstrated economic viability.
- The numbers may not compute exactly due to rounding.
- Mineral Resources are depleted for historic mined out material.
- The relative value in the Mineral Resource by metal is as follows, Ag=26% Cu=26%, Mn=44%, Zn=4%

Source: Technical Report Berenguela Mineral Resource Estimate NI 43-101 Aftermath Silver Ltd. Province of Lampa, Department of Puno, Peru. AMC Project 722031 Effective date 30 March 2023

Assumptions for pit optimization

Activity	Items	Unit	Value
Mining	Mining (all types)	\$/t material	2.25
	Pit slopes	degrees	45
Processing	Processing - Cost	\$/t ROM	41.0
	Processing rate	Mtpa	2.5
	Process Recoveries - Ag	%	81.0
	Process Recoveries - Cu	%	81.0
	Process Recoveries - Zn	%	76.0
	Process Recoveries - Mn	%	81.0
Metal Prices	Ag	\$/oz	22.50
	Cu	\$/lb	4.00
	MnSO4 (Agri-MnSO4)	\$/t	530
	Zn	\$/lb	1.45
Other costs	Admin and Support (G&A)	\$/t ROM	4.0
	Land Freight	\$/t Product	30.0
	Port Charges	\$/t Product	20.0
	Marketing	% of Revenue	0.50%
	Royalty – Silver Standard	% of Revenue	1.00%
	Royalty – VDM Partners	% of Cu revenue	2.00%
Other	Conversion	Mn:MnSO4 %	32



Commodity Prices

Key price assumptions used in the 2023 resource estimate:

Commodity	US\$	Current Price
Ag	22.50 /Oz	24.11 /Oz
Cu	4.00 /lb	3.78 /lb
Zn	1.45 /lb	1.07 /lb
Agri grade MnSO4	530 /T	450-550 /T

- MnSO₄ price is a key input to the potential economics of the project
- If AAG can produce battery grade, high purity MnSO4, the unit price potentially increases dramatically
- Current pricing for battery grade in China is \$8-900 /T but \$2,400 /T at the port in Europe*.
- Note: 1 tonne of Manganese metal yields roughly 3 tonnes of MnSO₄ depending on recoveries and purity.

*https://www.spglobal.com/marketintelligence/en/news-insights/latest-news-headlines/manganese-sulfate-bottleneck-looms-over-us-european-ev-manufacturers-73926378



Berenguela, Looking East to West

.....

Old surface workings for Ag & Cu

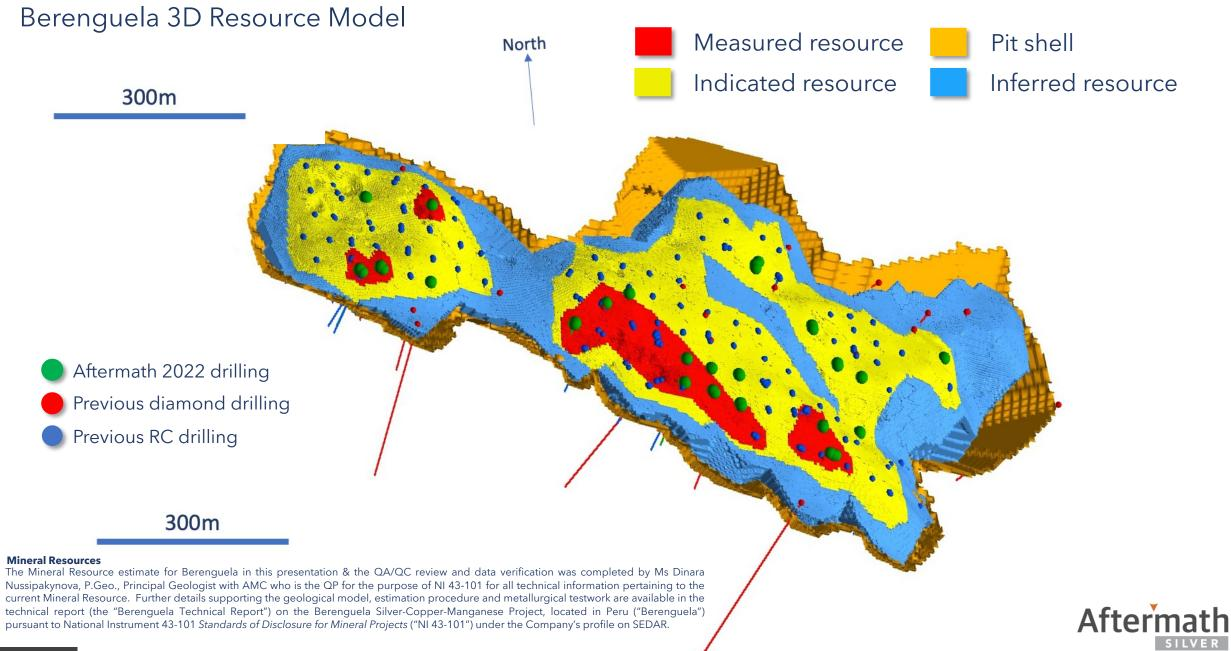
and the factor of the later

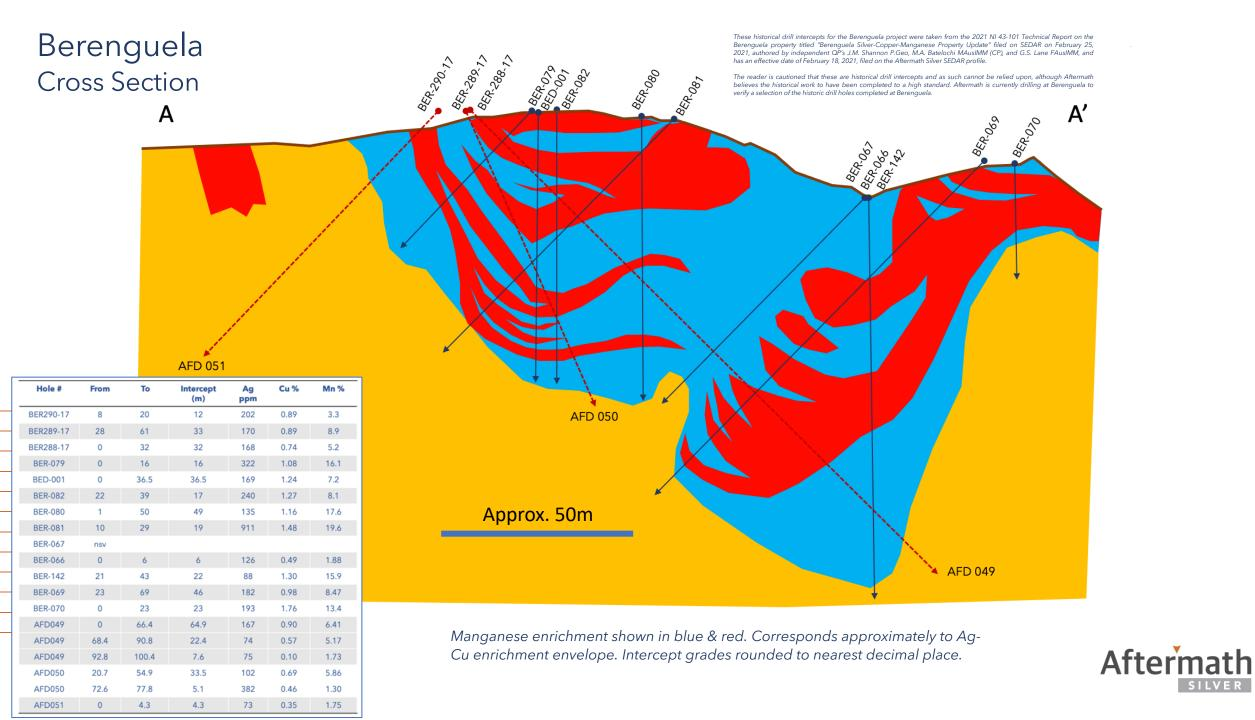
Old surface workings for Ag & Cu Area drilled

The association and a state of the state of

Old spoil heaps

A REAL PROPERTY AND A REAL





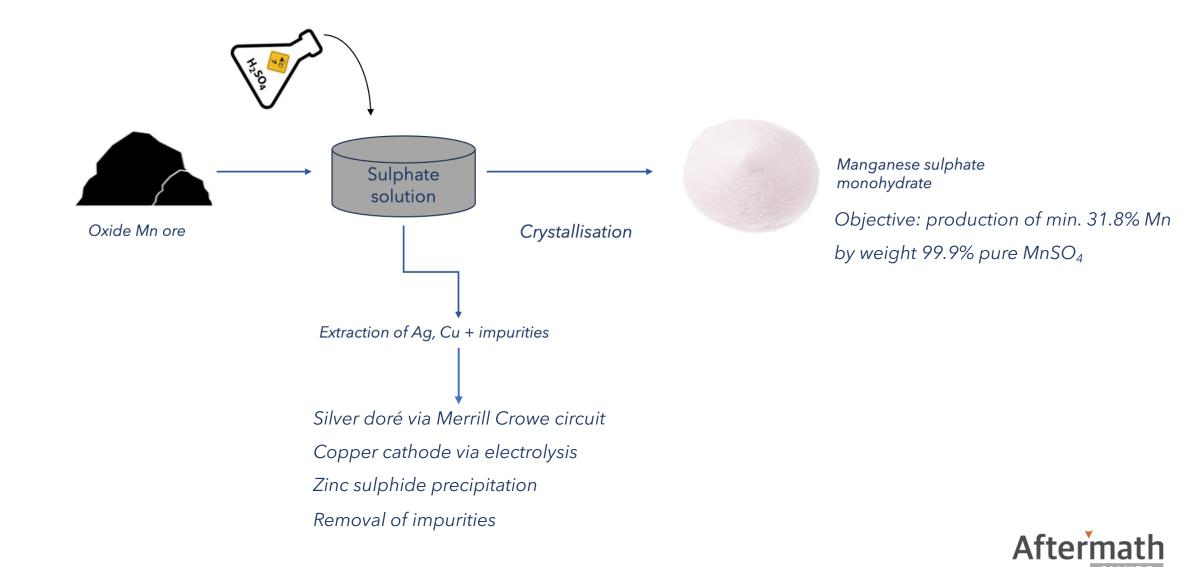
High Grade Ag-Cu-Mn Mineralization in Old Workings

Mineralization in Drill Core

Green copper minerals in black manganese oxides

A carbonate-replacement deposit

Simplified Berenguela Process Route



What Is Manganese Sulphate Monohydrate (MnSO₄.H₂O)?

Manganese sulphate is a source for manganese in cathodes for rechargeable batteries. Manganese can store and release electrical energy very efficiently.

- **Cobalt Replacement**: Manganese is a potential **replacement for cobalt** in lithium-ion battery cathodes. Co is expensive and often sourced from politically unstable regions.
- **Cost-Effectiveness**: Manganese sulfate is more abundant and cost-effective compared to other cathode materials like cobalt -lower overall cost of production.
- **High Energy Density**: Manganese-based cathodes can offer **high energy density**, enabling batteries to store more energy in a smaller space, making them suitable for various applications including electric vehicles.
- Cycle Stability: Manganese-based cathodes can withstand numerous charge and discharge cycles without significant degradation in performance.
- Fast Charging: Manganese-based cathodes can support fast charging.



Berenguela: Core & Sample Storage Facility, Arequipa



Drill core & RC chips from 20-years of exploration projects now properly catalogued and stored at Aftermath's warehouse in Arequipa. Approximately 42,650m of RC & DD drilling completed to date at Berenguela.



Berenguela - Rough Timeline

Objective: production of silver metal, copper, manganese sulphate and zinc metal.



Berenguela ESG Credentials



- Key infrastructure already in place: community, road, rail, power within 6km
- Renewable energy sources: 63% of power generated in Peru comes from hydroelectric sources*
- Potential critical metals source Ag, Cu, Mn



- Full time community relations team working to World Bank standards
- Regular community information meetings
- AAG providing educational assistance
- Local workforce supplies all labour
- Scope for facilitating local business development to support a future mining project



*https://energypedia.info/wiki/Peru_Energy_Situation

Berenguela Community Information Meeting





Challacollo -Large Chilean silver deposit

- Silver-gold epithermal vein/breccia system.
- Conceptual open pit.
- Open down dip and along strike.
- Recently completed Mineral Resource estimate.
- Grid power 12km north & 30km south.
- 12l/s water extraction rights.
- 30km off the Pan American highway at 1,500m.

Challacollo Current Mineral Resource Dec. 2020



Classification	Material Type	Tonnes (Kt)	Silver (g/t)	Gold (g/t)	Silver (Koz)	Gold (Koz)
	Open Pit	5,597	170	0.27	30,639	49
Indicated	Underground	1,043	134	0.29	4,510	10
	TOTAL	6,640	165	0.27	35,150	58
Inferred	Open Pit	2,360	117	0.15	8,912	11
	Underground	443	157	0.26	2,232	4
	TOTAL	2,803	124	0.17	11,144	15

For full details see NI 43-101 technical report titled "*Challacollo Silver-Gold Mineral Resource Estimate*" By Qualified Persons J.M. Shannon, (P.Geo), D. Nussipakynova (P.Geo), S. Alvarado (Chilean Mining Commission), B. Mulvihill (MAusIMM CP Met) dated February 5, 2021, with an effective date December 15, 2020, filed on the Aftermath Silver SEDAR profile.

Notes on the Challacollo Mineral Resource Estimate

- CIM Definition Standards (2014) were used for reporting the Mineral Resources.
- The effective date of the estimate is 30 November 2020.
- The Qualified Person is Dinara Nussipakynova, P.Geo., of AMC Mining Consultants (Canada) Ltd.
- Mineral Resources are constrained by an optimized pit shell at a long-term metal price of US\$20/oz Ag with recovery of 92% Ag and metal price of US\$1,400/oz Au with recovery of 75%.
- Silver equivalency formula is AgEq (g/t) = Ag (g/t) + 57.065 *Au (g/t).
 - The open pit mineral resources are based on a pit optimization using the following assumptions:
 - Plant feed mining costs of US\$3.5/t and waste mining cost of \$2.5/t.
 - Processing costs of US\$17/t and General and Administration costs of \$2.5/t.
 - Edge dilution of 7.5% and 100% mining recovery.
 - 45-degree slope angles
 - Cut-off grade is 35 g/t AgEq g/t.
- The underground mineral resources are reported within Datamine MSO stopes based on the following assumptions:
 - Mining costs of US\$35/t.
 - Processing costs of US\$17/t and General and Administration costs of US\$2.5/t.
 - Minimum width of 2.5 m
 - No dilution or mining recovery
 - Cut-off grade is 93 AgEq g/t
- Bulk density used was 2.47 t/m3
- Drilling results up to 31 December 2016.
- Mineral Resources that are not Mineral Reserves do not have demonstrated economic viability.
- The numbers may not compute exactly due to rounding.
- Mineral Resources are depleted for historic mined out material.



Catalysts for Unlocking Value

- Positive metallurgical test work on Berenguela mineralization demonstrating production of Ag, Cu & a commercial Mn product
- Berenguela Preliminary Economic Assessment 2024
- Additional exploration success at Berenguela and Challacollo
- Continued demand for commodities



Aftermath Silver

- Berenguela is one of Latin America's premier undeveloped mining projects
- Leverage to silver, copper and manganese
- Both projects are potentially open pittable
- Potential to produce battery grade MnSO₄ from Berenguela

TSX.V:AAG - OTCQX:AAGFF - FRA: FLM1

Investor Presentation

October 2023

6

A Transformative Silver-Copper-Manganese Asset

Ralph Rushton President, CEO & Director M. +1 604 307 0055 ralphr@aftermathsilver.com

Michael Williams Executive Chairman <u>mw@aftermathsilver.com</u>

Aftermath